Submerged Arc Welding with Mixed into the Flux Materials Aiming to Obtain Hardened after Tempering Layer

Petras AMBROZA, Lina KAVALIAUSKIENĖ*

Kaunas University of Technology, Kęstučio 27, Kaunas, LT-44312 Lithuania

Received 15 September 2008; accepted 22 October 2008

The layers obtained by overlay welding of Cr3 steel with CB 08 wire under AMS1 flux mixed with graphite, chromium, molybdenum, WC – 8 % Co, Fe – 70 % Mn, modifiers SiCaBa and SB5 powder are investigated. Milled glass, unused grinding wheels SiC and B₄C and hard metal T15K6 powder was used for overlay welding instead of a flux. Effect of overlay welding composition on the layers microstructure and hardness as well as hardness change due to tempering at 500 °C – 650 °C temperatures are investigated. Abrasive wear tests were carried out and they showed that wear resistance of surfacing layers was higher than that of hardened tool steels. Use of secondary raw materials for overlay welding allows to obtain hard enough and high quality layers.

Keywords: powder, overlay welding, hardness, tempering, wear.

1. INTRODUCTION

The deposition of surfacing layers by welding techniques have been widely applied commercially in a wide range of industries in order to improve the wear resistance of the parts [1, 2]. The hardfacing layer producted by Fe-Ti-V-Mo-C hardfacing materials possess much higher wear resistance and a lower friction coefficient. The plough points with welded front and rear surfaces with Fe-C-Cr-Nb-Mo-W-B alloys wear (their mass) 35 % slower than the new points and they shrink also 6 times slower.

The influence of the composition and heat treatment of overlays on the abrasive wear resistance of iron base hard-facing alloy overlays is reported [3]. Overlays were deposited using a shielded metal arc welding process on structural steel using two commercial hardfacing electrodes, i. e., Fe – 6 % Cr – 0.7 % C and Fe – 32 % Cr – 4.5 % C. It was found that the wear resistance of the high Cr-C coating is better than the low Cr-C hardfacing under indentical conditions.

The abrasive wear of machine parts and tools used in the mining, earth moving and transporting of mineral materials can be lowered by filler wire welding of hardfacing alloys [4]. The microstructures of Fe-Cr-C and Fe-Cr-C-Nb/Ti hardfacing alloys and deposits and those of newly developed Fe-Cr-C-B and Fe-Ti-C-B ones are described. They show up to 85 vol. % of primarily solidified coarse hard phases, i. e., carbides of MC, M_7C_3 , M_3C – type and borides of MB₂ M_3B_2 , $M_{23}B_6$ – type, which are embedded in a hard eutectic. This itself consists of eutectic hard phases and a martensitic or austenitic metal matrix. The newly developed Fe-Cr-C-B alloys reach hardness values of up to 1200 HV and are harder than all purchased ones.

The metallurgical behavior of B_4C in the iron-based surfacing alloy during plasma transferred arc (PTA) Fe- B_4C composite powder surfacing was investigated and discussed in paper [5]. The B_4C particles can only remain in the deposited coating when the surfacing current is little enough. With the increasing of employed surfacing current more and more B_4C particles will be fully melted and reacted with the liquid iron-based alloys. Most of the B_4C particles will be fully melted and reacted with iron-based alloy during the PTA powder surfacing while 200 A or greater surfacing current is used. Furthermore, most of the C in B_4C particles are transferred to graphite rather than reacted with Fe to be carbides during the processing under the Fe- B_4C composite powder PTA surfacing conditions.

The effect of alloving element powder additions on the microstructure and toughness of weld metals an API HSLA-70 line - pipe steel produced by submerged arc welding technique has been investigated [6]. It shows that the addition of Mo in the range 0.817 wt. % - 0.881 wt. %resulted in a decrease of fracture appearance transition temperature (FATT) and an increase of impact toughness. The beneficial effect of Mo is due to the formation of predominant acicular ferrite and granular bainite, at the expense of ferrite with second phase and grain boundary ferrite in weld metal. The combined presence of Ni (2.03 wt. % – 2.91 wt. %) and Mo (0.7 wt. % – 0.995 wt. %) in the weld metal leads to a high volume fraction of fine acicular ferrite with good toughness, since the amount of both second phase and grain boundary ferrite are reduced. When Ni is added alone in the range of 2.03 wt. % – 3.75 wt. %, the weld metal shows a lower toughness and increased FATT, due to a lower of acicular ferrite and a high volume fraction second phase.

A study [7] was conducted on the effect of flux composition for the microstructure and tensile properties of a submerged arc welded AISI 1025 steel. Three flux compositions were used with a low carbon electrode. The yield and ultimate tensile strengths of welds for TiO_2 containing fluxes increase with formation of acicular ferrite. The elongation and area reduction percentages are reduced by the inclusion percentage of welds.

Aiming to obtain wear resistant layers, structural steels are subjected to overlay welding with electrodes which cover contains carbides forming elements. There is a lack of investigation devoted to formation of alloyed layer by

^{*}Corresponding author. Tel.: +370-37-300421; fax: +370-37- 323461. E-mail address: *lina.kavaliauskiene@ktu.lt* (L.Kavaliauskiene)

arc welding using the flux mixed with materials containing alloying elements.

A lot of compositions alloyed by various elements are used for overlay welding of steels [1, 2]. Many steels are overlay welded by alloys containing chromium as a main alloying element [3, 4, 10, 11] because chromium is cheaper in comparison with tungsten, molybdenum and other elements.

The objective of this research is to study alloyed layer by overlay arc automatic welding with low carbon wire and the using flux mixed with materials powder, and to determine effect of tempering temperature on the hardness of surfacing layers.

2. EXPERIMENTAL

Specimens ($6 \times 10 \times 60$) mm of the structural steel CT3 (Russian grade) (0.14 % - 0.22 % C; 0.12 % - 0.3 % Si; 0.4 % - 0.65 % Mn) were subjected to overlay welding in the device assembled from the lathe and welding semiautomatic machine [8]. Flux or milled glass powder mixed with powder of other materials was spread over the CT3 steel surface and melted by continuously supplied 1.2 mm diameter welding wire CB 08 (Russian grade) (<0.09 % C; <0.1 % Si; 0.5 % Mn) arc. The AMS1 flux containing more than 50 % MnO and SiO₂ was used. Some experiments were carried out using milled windows glass or glass package powder, which main component is SiO₂, instead of the flux AMS1.

3. RESULTS AND DISCUSSION

Layers of various microstructures (Fig. 1) were obtained in overlay welding of the Cr3 steel by CB 08 wire under the AMS1 flux mixed with variuos amounts of chromium and graphite powder. Addition of graphite only into the flux enabled to obtain troostite microstructure lager (Fig. 1, a) with hardness of 38 HRC; after tempering of this layer at 500 °C the hardness increased to 46 HRC (Fig. 2). The layer welded under AMS1 flux containing 25 % of chromium powder showed 40 HRC hardness. Tempering of the layer at 500 °C - 600 °C decreased the hardness, and no secondary hardening was noticed. Etching of the specimen with 4 % nitrogen acid spirit solution did not show microstructure of the layer, and only reagent for stainless steel etching etched microstructure (Fig. 1, b); it was martensitic.

In the microstructure of layers welded under AMS1 flux with graphite and chromium powder, bright dendrits (martensite and retained austenite) and interdendritic eutectic (Fig. 1, c and d) may be seen. At tempering the highest hardeness was obtained (up to 57 HRC) for the layer with larger carbon amount, because retained austenite transformed to martensite, and, due to higher carbon amount, more intensive dispersion hardening had took place.

The precipitation of stable carbides such as Mo_2C and WC leads to a secondary hardening (hardness increase up to 66 HRC) during tempering of high alloyed steel in the range of 500 °C to 600 °C [12].

Harder layers obtained when CT3 steel was subjected to overlay welding with CB 08 wire under AMS1 flux mixed with graphite, chromium, molybdenum and the modifiers SiCaBa (15 % - 20 % Ca, 8 % Ba, 2 % - 3 % Al) powder (Fig. 3). Changing SiCaBa powder amount in the flux from 10 % to 21 %, hardness of the surfacing layers was increased from 50 HRC to 65 HRC; tempering at the temperature 500 °C increased hardness even more: from 59 HRC to 67 HRC. The increase of SiCaBa powder amount in the flux resulted formation more carbide phase in the overlay layer (Fig. 4), which microhardness was 8000 MPa.

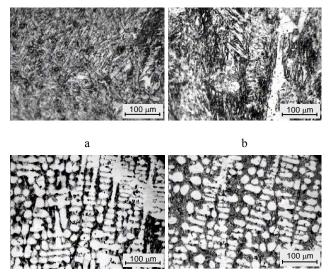
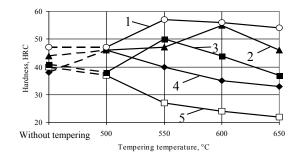



Fig. 1. Microstructures of layers obtained in overlay welding of Cr3 steel by CB 08 wire under the AMS1 flux containing 11 % graphite (a), 25 % chromium (b), 6.5 % graphite and 26.5 % chromium (c), 10 % graphite and 25.5 % chromium powder (d)

Composition of the mixture, mass. %					
Curve	Flux	Graphite	Chromium		
1	64.5	10.0	25.5		
2	67.0	6.5	26.5		
3	87.0	7.5	15.5		
4	89.0	11.0	_		
5	75.0	_	25.0		





In order to obtain resistant to abrasive wear layers, the steel is subjected to surfacing with materials containing tungsten. Tungsten and carbon formats high resistance, hard carbides inserted in the ductile surfacing matrix.

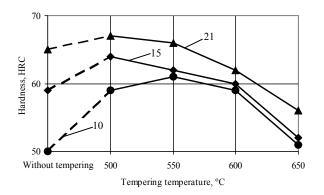


Fig. 3. Dependence of layers hardness on tempering temperature of CT3 steel subjected to overlay welding with CB 08 wire under the AMS1 flux mixed with graphite (10%), chromium (10%), molybdenum (16%) and SiCaBa (10, 15 and 21%) powder. Numbers at the curves show SiCaBa powder amount in percents in the flux




Fig. 4. Microstructures of layers obtained in overlay welding of Cr3 steel by CB 08 wire under the AMS1 flux containing 10 % graphite, 10 % chromium, 16 % molybdenum and varying amount of SiCaBa powder: a - 10 %, b - 15 %, c - 21 %

WC-8 % Co powder assigned for hard metals production was used in our tests. Besides, such powder can be obtained by milling used BK-8 (Russian grade) hard metal plates.

Overlay welding of Cr3 steel by CB 08 wire under AMS1 flux mixed with WC-8 % Co powder resulted layers, which hardened during of tempering. It means that the layers were alloyed enough by tungsten. Besides, melting of WC-8 % Co powder have alloyed the layers by cobalt and enriched by carbon; from AMS1 flux containing more than 50 % of SiO₂ and MnO, the manganese, witch has the property to increase amount of retained austenite, get into the layer.

Tempering at the temperature 600 °C mostly increased the hardness (to 62 HRC) of the layer welded under the AMS1 flux containing 52 % WC-8 % Co powder (Fig. 5).

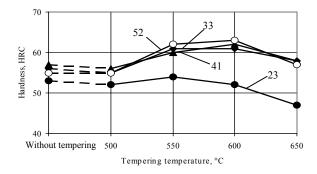


Fig. 5. Dependence of layers hardness on tempering temperature of Cτ3 steel subjected to overlay welding by CB 08 wire under the AMS1 flux mixed with WC-8 % Co powder. Numbers at the curves show WC-8 % Co powder percentage amount in the flux

Harder layers (Fig. 6) obtained when AMS1 flux besides WC-8 % Co powder contained modifier's SB-5 (Russian grade) (68 % Si, 1.5 % Al, 1.5 % Ca, 2 % -3 % Ba) powder. Tempering at 550 °C temperature the hardness of layers increased to 63 HRC. When in the flux composition was 10 % SB-5 modifier's powder, the layer in course of cooling after welding has hardened to 64 HRC, and tempering decreased the hardness of the layers (there was no secondary hardening). In the microstructure of the layer produced by welding under AMS1 flux, containing WC-8 % Co powder and no modifier SB-5 powder, dendrites of martensite and retained austenite are seen (Fig. 7, a). Addition into the flux 3 % of SB-5 powder, decreased size of dendrites, and addition 6% and more of this powder, results disappearance of the dendrites from the microstructure (Fig. 7, c and d). In the layer welded under the AMS1 flux mixed with WC-8 % Co (52 %) and SB-5 (10 %) powder hard carbides (microhardness 12000 MPa, bright areas in the Fig. 7, d) are noticed.

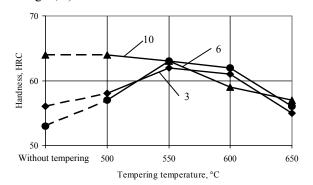


Fig. 6. Dependence of layers hardness on tempering temperature of Cr3 steel subjected to overlay welding by CB 08 wire under the AMS1 flux mixed with WC-8 % Co (52 %) and SB-5 (3, 6 and 10 %) powder. Numbers at the curves show percentage amount of SB-5 powder in the flux

In course of welding the AMS1 flux is alloying the layer with manganese, which improves hardenability. Aiming to obtain more manganese alloyed layer, besides WC-8 % Co (29 %) and graphite (6 %) the Fe-70 % Mn powder was mixed into the flux. Chemical composition of surfacing layers is presented in Table 1.

Table 1.	Chemical	composition	of surfacing	layers

Amount of Fe-70 % Mn powder in AMS1 flux, %	Amount of elements, mas. %							
	С	Si	Mn	Cr	Мо	V	Co	W
0	0.95	1.25	1.92	0.06	0.05	0.02	0.95	10.50
10	1.02	1.57	6.04	0.08	0.08	0.04	1.27	10.59

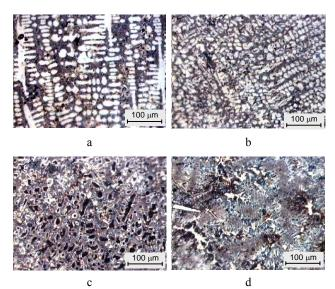


Fig. 7. Microstructures of the layers obtained in overlay welding of Ct3 steel by CB 08 wire under the AMS1 flux containing 52 % WC-8 % Co and SB-5 powder in the allowing amount, %: a-0, b-3, c-6, d-10

Manganese addition contributes to the strength and hardness of steel, but to a lesser extent than carbon and, in addition, favourably affects forgeability and weldability [13]. Manganese is a solid solution strengthener in steel and is very effective in increasing the hardenability.

Manganese increased heat resistance of the surfacing, i.e., maximum hardening temperature is higher in comparison with the layer containing less manganese (Fig. 8). Overlay welding of CT3 steel by CB 08 wire under AMS1 flux, containing more Fe-70 % Mn powder, resulted more carbides in the layer. In the microstructure (Fig. 9, b) bright areas show carbides; their microhardness is 7000 MPa.

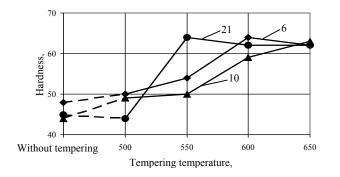


Fig. 8. Dependence of layers hardness on tempering temperature of CT3 steel overlayed by CB 08 wire under the AMS1 flux mixed with graphite (6 %), WC-8 % Co (29 %) and Fe-70 % Mn powder. Numbers at the curves show percentage amount of Fe-70 % Mn powder in the flux

Overlay welding often is used in order to restore parts size or to increase wear resistance. Abrasive wear tests enabled us to evaluate wear resistance of the surfacing in comparison with hardened tool steels (Fig. 10). Surfacing layer as well as high alloyed carbides containing X12M steel is 3-4 times higher wear resistant than V8 and XBF (Russian grades) steels.




Fig. 9. Microstructures of the layers produced by overlay welding of Cτ3 steel with CB 08 wire under the AMS1 flux containing 29 % WC-8 % Co, 6 % graphite and varying amount of Fe-70 % Mn powder: a – 0 %, b – 10 %

Urgent nowadays problem is saving of materials and energetic resources; this can help in solution of environment pollution and a global temperature increase tasks. Materials can be saved restoring used parts and strengthening their surfaces by use of overlay welding. Great amount of materials can be saved using for overlay welding secondary raw materials.

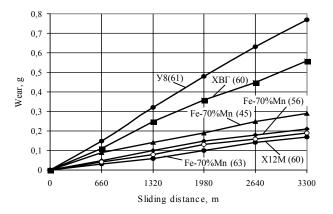


Fig. 10. Comparison of the wear dependence on sliding distance for standard tools steel and the layer welded under the AMS1 flux containing 29 % WC-8 % Co, 6 % graphite and 10 % Fe-70 % Mn powder. Numbers in parenthesis show hardness (HRC)

Grinded glass powder was used for arc surfacing instead of standard flux. Aiming to change composition and microstructure of the surfacing layer glass powder was mixed with milled grinding wheels SiC and B_4C powder

and hard metal T15K6 powder. Hardness of the layers was increased insert into welding composition graphite, chromium and Fe-70 % Mn powder.

Composition of the mixture, mass. %						
Curve	Glass	Graphite	Fe- -70 % Mn	Cr	T15K6 (Russian grade)	Grinding wheel
1	40.0	_	_	-	60.0	-
2	_	_	15.0	_	-	SiC 85.0
3	46.0	8.0	_	23.0	_	B ₄ C 23.0

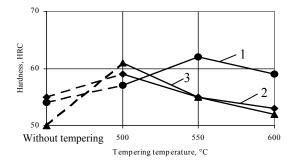


Fig. 11. Dependence of the layers hardness on tempering temperature of Cr3 steel subjected to overlay welding by CB 08 wire under the mixture composed of glass, graphite, Fe-70 % Mn, chromium, T15K6, SiC and B₄C powder

Overlay welding of CT3 steel by CB 08 wire arc under glass (40 %) and T15K6 hard metal (60 %) powder mixture resulted the layer, which after tempering at 550 °C had hardened to 62 HRC (Fig. 11). Surfacing of CT3 steel with glass (46 %), graphite (8 %), chromium (23 %) and B₄C (23 %) powder mixture, the layer of 50 HRC hardness was obtained; tempering of this layer at 500 °C temperature increased hardness to 61 HRC. Hard enough layer (59 HRC) was obtained, when mixture of Fe-70 % Mn (15 %) and SiC (85 %) powder had been melted in the arc.

4. CONCLUSIONS

- Overlay welding of Cr3 steel under the AMS1 flux mixed with chromium and graphite powder enables to obtain layer of 57 HRC hardness.
- High hardness layers (to 67 HRC) can be produced by overlay welding of Ct3 steel under AMS1 flux mixed with chromium, molybdenum, graphite and modifier SiCaBa powder. Modifier SiCaBa decreases dendritic crystallization.
- Overlay welding of Cr3 steel under the AMS1 flux mixed with WC-8% Co and modifier SB5 powder allows to obtain hard (65 HRC) not dendritic microstructure with hard carbides layer.

4. When glass powder is used in overlay welding instead of a flux, the stable arc burning and good liquid metal protection from the air influence is achieved. Hard enough (up to 61 HRC) layers can be obtained, when glass powder is mixed with secondary raw materials SiC, B_4C and T15K6 powder.

REFERENCES

- Xinhong, W., Fang, H., Xuemei, L., Shiyao, Q. Zengda, Z. Microstructure and Wear Properties of the Fe-Ti-W-Mo-C Hardfacing Alloy *Wear* 265 2008: pp. 583–589.
- Jankauskas, V., Kreivaitis, R., Stonkus, D., Andriušis, A. Research Strengthening Plough Parts by Welding *Mechanika ISSN 1392-1207* 1 (60) 2008: pp. 80–84 (in Lithuanian).
- 3. **Dwivedi, K.** Microstructure and Abrasive Wear Behavior of Ironon Base Hardfacing *Materials Science and Technology* 20 2004: pp.1326–1330.
- 4. Berns, H., Fisher, A. Microstructure of Fe-Cr-C Hardfacing Alloys with Addition of Nb, Ti and B *Materials Characterization* 39 Issues 2–5 1997: pp. 499–527.
- Xibao, W. The Metallurgical Behavior of B₄C in the Iron-based Surfacing Alloy During PTA Powder Surfacing *Applied Surface Science* 252 Issue 5 2005: pp. 2021–2028.
- Bhole, S. D., Nemade, J. B., Collins, L., Liu, C. Effect of Nickel and Molybdenum Addition on Weld Metal Toughness in a Submerged Arc Welded HSLA Line Pipe Pteel *Materials Processing Technology* 173 Issue 1 2006: pp.92–100.
- Ma, A., Mercado, P., Lopez Hirata, V. M., Maribel, L., Minoz, S. Influence of the Chemical Composition of Flux on the Microstructure and Tensile Properties of Submerged Arc Welds *Journal of Materials Processing Technology* 169 Issue 3 2005: pp.346-351.
- Ambroza, P. Submerged Arc Overlaying Welding of Structural Steel by High Speed Steel Powder *Mechanika ISSN 1392-1207* 5 (43) 2003: pp. 61–64 (in Lithuanian).
- Ambroza, P., Kavaliauskienė, L. Influence of Carbon and Boron on the Properties of Deposited Layer *Mechanika ISSN 1392-1207* 4 (48) 2004: pp. 59–63 (in Lithuanian).
- Buchanan, V. E., Shipway, P. H., Cartney, D. G. Microstructure and Abrasive Wear Behaviour of Shielded Metal Arc Welding Hardfacings Used in the Sugarcane Industry Wear *Wear* 263 2007: pp.99–109.
- Ren, Z., Xuan, Z., Sun, D. Erosion Resistance of Fe-C-Cr Weld Surfacing Layers *China Welding* 10 2001: pp.8–13.
- 12. Chattopadhayay, R. Surface Wear, ASM International, Material Park OH 44073-0002 2001: 307 p.
- 13. Sinha, Anil Kumar. Physical Metallurgy. Handbook. Mc Graw-Hill, 2003: 1644 p.

Presented at the 17th International Conference "Materials Engineering'2008" (Kaunas, Lithuania, November 06–07, 2008)